

Dissemination & exploitation and Reporting on H2020 (Horizon Dashboard)

Horizon 2020 Outreach Event Podgorica, 12 December 2019



Table of Contents

- 1. Dissemination & Exploitation: Key concepts, Rationale & Legal Basis
- 2. D&E Reporting Requirements & Introduction to Horizon Dashboard
- 3. Where to look for further info/guidance? / Are there D&E support tools?
- 4. D&E under Horizon Europe



Dissemination & Exploitation: Key concepts, Rationale and Legal Basis



Key concepts

- Focus on results → Any tangible or intangible output of the action, such as data, knowledge and information whatever their form or nature
- Dissemination → Making the results of a project public, in any medium
- Exploitation → Utilisation of results (commercial, societal, political, etc.)



Rationale

A better Dissemination & Exploitation of project results:

- Enables a more effective circulation of new ideas and knowledge
- Accelerates the innovation potential and the creation of new business opportunities
- Enhances the impact created through R&I investments



Legal Basis (D&E as obligations)

- Regulation (EU) 1290/2013
- Proposal template
- Grant Agreement (Articles 28 on Exploitation and 29 on Dissemination)
- Reporting



Introduction to Horizon Dashboard



Technical report

- Part A
 - o Publishable summary
 - o Deliverables, milestones, risks, etc.
 - Answers to the questionnaire (H2020 KPI*)



Technical report

Part A (under continuous reporting)





Technical report

- Part B
 - Explanation of the work carried out by the beneficiaries and overview of progress
 - Update of the plan for dissemination and exploitation of results
 - Explanations on deviations from Description of Action



An update of the plan for dissemination and exploitation of results should include :

- The type of exploitation
- The steps taken so far
- The user communities affected
- The way ahead



D&E Reporting Requirements & Introduction to Horizon Dashboard

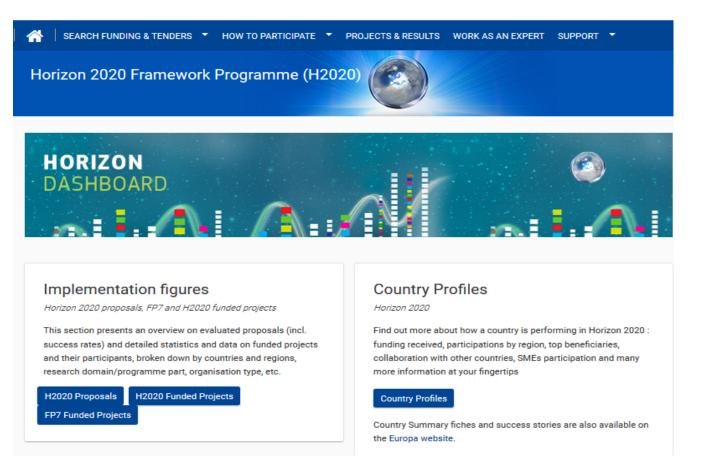


Horizon Dashboard key elements

- Frequently refreshed, one click stop shop for H2020 data
- Modern visual analytics (data discovery tool, maps, graphs)
- Useful for implementation monitoring, (regional) analysis, evaluation
- H2020 Implementation data:
- Proposals aggregated data on proposal subscription, requested EU funding
- Projects aggregated view and detailed view
- Country profiles
- Thematic views



Horizon Dashboard visual identity





https://europa.eu/!DF83FM

2,58M_{of Associated Countries total}

Funding received by the project's participants after

deduction of their linked third parties' funding

Select map level

Net EU Contribution r

Signed Grants 🏻

Country

Number of grant agreements signed, including suspended, terminated and closed grant agreements.

면 Participation 년

390,42% of Associated Countries total

Number of organisations involved in H2020 projects. One organisation participating in N projects is counted Success rate 2 12,57% Associated Countries average

Ratio of the retained proposals to the total number of eligible proposals received

Eligible Proposals 2

Proposals that have not failed at the eligibility or admissibility step of the evaluation, that have not been

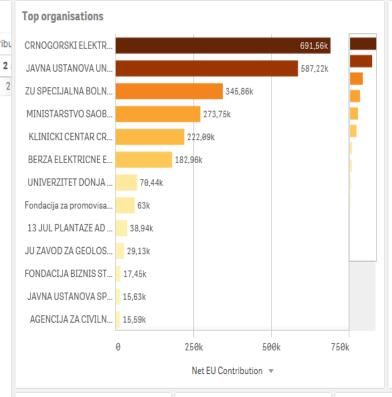
Applications 2 7 0,37% of Associated Countries total

Number of organisations applying for Horizon 2020 grants. One organisation applying in N proposals is

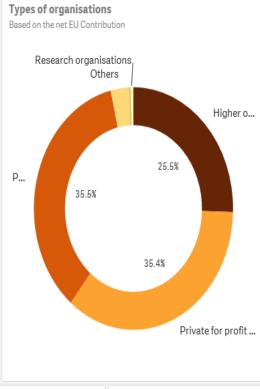


	Participation by region (NUTS 3)			
	Region (NUTS 3)	Q	Participation	Net EU Contrib
	Totals		39	2
	Црна Гора (Crna Gora)		39	

The filters are available only for country and NUTS levels.



Country Group



RC Principal Investigators	3
0,00% of Associated Countries total	

EIC Participation 12
00,00%
of Associated Countries total

30,17% of Associated Countries total

MSCA Participation ☑

Experts ☐ **7**71,43% _{female}

Net EU contribution to ERC PIs 12 0,90% of Associated Countries total Seal of Excellence 🗗

MSCA unique participants ☐ 30,52% of Associated Countries total

Proposals evaluated per expert ☐ 15,14^{39,82}
Associated Countries average



Where to look for further info/guidance?

/ Are there D&E support tools?



Further info/guidance

- H2020 Online Manual: https://ec.europa.eu/research/participants/docs/h2020-funding-guide/grants/grant-management/dissemination-of-results_en.htm
- Constant communication with Project Officers
- Dedicated capacity building events (e.g. Coordinator's Days)
- European IPR Helpdesk: <u>www.iprhelpdesk.eu/sites/default/files/2019-05/Brochure_Making_the_Most_of_Your_H2020_Project_web.pdf</u>



Where to look for further info/guidance?/ Are there D&E support tools?



D&E support tools

- CORDIS
- Boosters
- Horizon Impact Award
- Horizon Results Platform

HOME **RESULTS PACKS** RESEARCH*EU MAGAZINES PROJECTS & RESULTS **ABOUT US NEWS & EVENTS**





Creating a more resource-efficient solar power industry

CORDIS RESULTS PACKS

Circular economy innovations for industrial and urban waste management

RESEARCH*EU MAGAZINE

How tech is taking on terrorism

RESULTS IN BRIEF

Blue bioeconomy boosted via clustered research infrastructures

INTERVIEWS

Safer crowds in mass gatherings



Boosters

Two Pilots: Common Dissemination & Exploitation Boosters (Framework contracts)

- From 2016-2019: tailored services to projects to help them bridge research with the market
- Budget: EUR 2.2 million

Successor: D&E Booster

- The <u>call</u> was launched in September (no deadline)
- Types of services: (i) Portfolio Dissemination & Exploitation Strategy; (ii) Business Plan Development; (iii) Go-To-Market





Horizon Impact Award contest

- First of its kind to celebrate and recognise projects with demonstrated impact on society
- The applicants had to showcase how they transformed their results into concrete outcome
- To be repeated next year





Horizon Results Platform

- Results are presented in visually attractive way (e.g. videos), and optionally with more in-depth content references
- Beneficiary-driven
- Beneficiaries can demonstrate their needs which may 'block' them from scaling up their results



Example of 'results page' **Enhanced Capacity Building in Aviation and E-GNSS**

Our result

Result type

Related EC Policy Area

Result description

- · Long term education and awareness: later transferred by trainees to their respective companies
- Bridging age, gender, country and language gaps with thorough methodology and teamwork
- · Partners' successful application of BEYOND's methodology in support to the preparation of their National PBN plan
- Deployment of PBN procedures within trainee country
- Expansion of EGNOS Working Agreements

Other

- Wide Networking opportunities at all levels (company, agency, national, international)
- · Identification of needs and development of GNSS national plan, with applications in Road, Maritime, Rail and the Security sector
- Opening E-GNSS appl. opportunities

Addressing target audiences and expressing needs

Target audiences

- · Others/ No specific audience
- · EU and Member State Policy-makers
- International Organisations (ex. OECD, FAO, UN, etc.)

Our needs are

· To raise awareness and possibly influence policy

Contribution to sustainable development

UN Sustainable Development Goals







R&D, technology and innovation aspects

maturity

Current stage of R&D / Commercial 7 - Market Deployment See the diagram



D&E under Horizon Europe



What are the Orientations for D&E in Horizon Europe?

- Enhanced D&E guidance and support to beneficiaries
- Fostering synergies
- Incentives for continued reporting after project's end



Take away messages

- D&E can accelerate knowledge diffusion, boost innovation and support policy objectives
- Effective D&E reporting (on strengths and challenges) is crucial for monitoring the progress achieved
- There are tools available to support beneficiaries in their D&E plans
- Horizon Europe will place increased emphasis on Dissemination & Exploitation for fostering the visibility, availability, use and uptake of R&I results



Hvala!

